Derivatives of Trig Functions

In the plots below, the function is the solid line and the derivative is the dashed line.

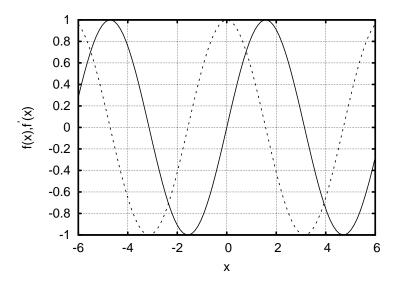


Figure 1: A plot of sin(x) and its derivative, cos(x).

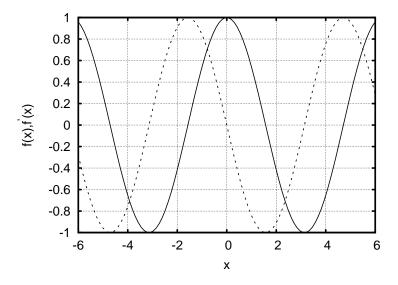


Figure 2: A plot of cos(x) and its derivative, sin(x).

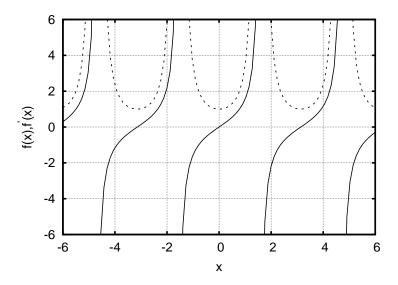


Figure 3: A plot of tan(x) and its derivative, $1/cos(x)^2$.